

Table of Contents

Yealink	Teams HD IP Phones Release Notes of Version 15	1
Yealink	Teams HD IP Phones Release Notes of Version x.15.0.107 (T5X) & 73.15.0.103
(CP960) & 122.15.0.11 (MP56)	3
1.	Introduction	3
2.	Feature List	3
3.	Optimization	4
4.	Bug Fixes	4
5.	Features Descriptions	5
Yealink	Teams HD IP Phones Release Notes of Version x.15.0.104 (T5X) & 73.15.0.100
(CP960)	6
1.	Introduction	6
2.	Feature List	6
3.	Optimization	6
4.	Bug Fixes	6
5.	Features Descriptions	7
Yealink '	Teams HD IP Phones Release Notes of Version x.15.0.100	8
1.	Introduction	8
2.	Feature List	8
3.	Optimization	8
4.	Bug Fixes	8
5.	Features Descriptions	8
6.	Optimization Descriptions	9
Yealink	Teams HD IP Phones Release Notes of Version x.15.0.96	10
1.	Introduction	10
2.	Feature List	10
3.	Optimization	10
4.	Bug Fixes	10
5.	Features Descriptions	11
6.	Optimization Descriptions	11
7.	Notes	11
Yealink	Teams HD IP Phones Release Notes of Version x.15.0.85	12
1.	Introduction	12
2.	Feature List	12
3.	Optimization	12
4.	Bua Fixes.	12



www.yealink.com

5.	Features Descriptions	13	
6.	Optimization Descriptions	13	
Yealink Teams HD IP Phones Release Notes of Version x.15.0.5315			
1.	Introduction	15	
2.	Feature List	15	
3.	Optimization	15	
4.	Bug Fixes	15	
5.	Features Descriptions	16	
Yealink	Teams HD IP Phones Release Notes of Version x.15.0.41	17	
1.	Introduction	17	
2.	Feature List	17	
3.	Optimization	17	
4.	Bug Fixes	17	
5.	Features Descriptions	18	
6.	Optimization Descriptions	18	
Yealink	Teams HD IP Phones Release Notes of Version x.15.0.38	19	
1.	Introduction	19	
2.	Feature List	19	
3.	Optimization	19	
4.	Bug Fixes	19	
5.	Features Descriptions	20	
Yealink	Teams HD IP Phones Release Notes of Version x.15.0.36	22	
1.	Introduction	22	
2.	Feature List	22	
3.	Optimization	22	
4.	Bug Fixes	23	
5.	Features Descriptions	23	
Yealink	Teams HD IP Phones Release Notes of Version x.15.0.20	25	
1.	Introduction	25	
2.	Feature List	25	
3.	Optimization	26	
4.	Bug Fixes	26	
5.	Features Descriptions	26	



Yealink Teams HD IP Phones Release Notes of Version x.15.0.107 (T5X) & 73.15.0.103 (CP960) & 122.15.0.11 (MP56)

1. Introduction

Firmware Version:

T58A: 58.15.0.104 upgrades to 58.15.0.107

T56A: 58.15.0.104 upgrades to 58.15.0.107

T55A: 58.15.0.104 upgrades to 58.15.0.107

CP960: 73.15.0.100 upgrades to 73.15.0.103

MP56: 122.15.0.11

Teams Version: 1449/1.0.94.2020051601

Partner APP Version:

T55A/T56A/T58A: 1.15.0.20052919

CP960: 1.15.0.20052919

MP56: 1.15.0.20052820

Applicable Models: T55A, T56A, T58A, CP960, MP56

Release Date: Jun 30th, 2020

2. Feature List

For T55A, T56A, T58A, CP960:

- 1. Supported Contacts groups.
- 2. Supported Global network banner.
- 3. Supported Call merge.
- 4. Supported Raise Hands.

For MP56:

- 1. Calling
 - (1) Incoming/Outgoing P2P calls
 - (2) In-call controls via UI
 - (3) Call hold/Call mute/Call transfer/Call forward



- (4) Cloud PSTN calls
- (5) Synchronized call logs
- (6) Speed dial
- (7) Visual Voicemail
- 2. Calendar and Presence
 - (1) Presence Integration, Presence status control
 - (2) Exchange Calendar Integration
 - (3) Contact Picture Integration
 - (4) Corporate Directory Access
- 3. Contacts
 - (1) See all contact groups
 - (2) Create/delete group/edit group name
 - (3) Add contact from directory/Add contact to specific group/Remove contact from group
- 4. Meetings
 - (1) One-click Join for Meetings
 - (2) Meeting Call controls (Mute/unmute, hold/resume, hang up, add/remove participant)
 - (3) Meeting Details
 - (4) Schedule Teams meeting
 - (5) Join Skype for Business meeting
- 5. Phone Features
 - (1) SIP&Teams Hybrid Mode
 - (2) Sign in with user credentials
 - (3) Accessibility
 - (4) Phone lock/unlock
 - (5) Screensaver
 - (6) Power Saving
 - (7) Wi-Fi
 - (8) Supports USB Headset
 - (9) Supports Bluetooth Headset

3. Optimization

1. Optimized on MWI behavior.

4. Bug Fixes

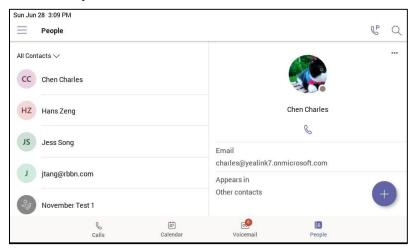
None



5. Features Descriptions

1. Supported Contacts groups.

Description: The Microsoft Teams user can view their contacts when they navigate to the **People** tab.

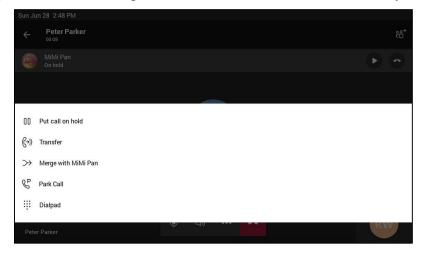


2. Supported Global network banner.

Description: The phone shows a single banner across all screens that action cannot be completed when there is network loss.

3. Supported Call merge.

Description: You can merge the active call and the held calls on your phone.





Yealink Teams HD IP Phones Release Notes of Version x.15.0.104 (T5X) & 73.15.0.100 (CP960)

1. Introduction

Firmware Version:

T58A: 58.15.0.100 upgrades to 58.15.0.104

T56A: 58.15.0.100 upgrades to 58.15.0.104

T55A: 58.15.0.100 upgrades to 58.15.0.104

CP960: 73.15.0.96 upgrades to 73.15.0.100

Teams Version: 1449/1.0.94.2020040801

Partner APP Version:

T55A/T56A/T58A: 1.15.0.20041716

CP960: 1.15.0.20041716

Applicable Models: T55A, T56A, T58A, CP960

Release Date: May 15th, 2020

2. Feature List

- 1. Supported account status on YMDP/YMCS.
- 2. [T55A/T56A/T58A] Supported the compatibility with Yealink EHS40.
- 3. Supported paging on hybrid mode.
- 4. [T55A/T56A/T58A] Supported the compatibility with CP900/CP700.
- 5. Supported Wi-Fi deployment tool.

3. Optimization

1. Optimized the UI on lock screen and screen saver.

4. Bug Fixes

None



5. Features Descriptions

1. Supported account status on YMDP/YMCS.

Description: If you enable the device management feature, the phone supports synchronizing account registration status to YDMP/YMCS.

2. [T55A/T56A/T58A] Supported the compatibility with Yealink EHS40.

Description: You can use most wireless headsets with your phone. EHS40 provides the technical interface between your phone and an EHS-compatible wireless headset, such as Sennheiser/Jabra (GN Netcom) or Plantronics headset. After the EHS40 and your headset are connected successfully, you can handle calls by your headset.

3. Supported paging on hybrid mode.

Description: After the hybrid mode is enabled, users can receive a paging call in the teams app mode.

4. [T55A/T56A/T58A] Supported the compatibility with CP900/CP700.

Description: You can connect a USB speakerphone CP900 / CP700 on the phone to control calls.

5. Supported Wi-Fi deployment tool.

Description: Yealink IP phones can automatically connect to the wireless network via a Yealink-supplied App.



1. Introduction

Firmware Version:

T58A: 58.15.0.96 upgrades to 58.15.0.100

T56A: 58.15.0.96 upgrades to 58.15.0.100

T55A: 58.15.0.96 upgrades to 58.15.0.100

Teams Version: 1449/1.0.94.2020031901

Partner APP Version: 1.15.0.20033111

Applicable Models: T55A, T56A, T58A

Release Date: April 26th, 2020.

2. Feature List

- 1. Supported Boss/Admin Delegate Calling Features.
- 2. Supported Auto-Dial for Extension Calling.
- 3. Supported Distinctive Ringtones by Call Types.
- 4. Supported Adding and Removing Favorites.
- 5. Supported Adding Delegates from Settings.

3. Optimization

- 1. Optimized the feature of Group Call Pickup.
- 2. Optimized the User Interface for Calls.

4. Bug Fixes

None

5. Features Descriptions

1. Supported Boss/Admin Delegate Calling Features.



Description: When placing an outgoing call, the delegate can call either on behalf of themselves or on behalf of the boss. Delegates can see and monitor boss' call status on the delegate's phone. When the boss puts a call on hold, call status is reflected on the delegate's phone and the delegate can pick up the call on behalf of the boss.

2. Supported Auto-Dial for Extension Calling.

Description: Tenant admins can add dial plans for their organization with normalization rules to enable extension dialing in Teams. Teams phones will auto dial in 3 seconds after an approved extension is dialed by the user using the dial pad.

3. Supported Distinctive Ringtones by Call Types.

Description: You can set different ringtones for incoming calls, forwarded calls, and delegated calls.

4. Supported Adding and Removing Favorites.

Description: By default, all favorite contacts from the Teams desktop client are marked as favorite contacts on the phone. You can add favorites or remove favorites.

5. Supported Adding Delegates from Settings.

Description: You can add a delegate from Settings.

6. Optimization Descriptions

1. Optimized the feature of Group Call Pickup.

Description: You can accept/decline incoming call notifications for call groups from anywhere on the phone.

2. Optimized the User Interface for Calls.

Description: Update the following user interface for calls:

- Always available dial pad for T56A and T58A devices.
- Quick access with touch-friendly icons for favorite contacts.
- Hidden but accessible view of recent calls for increased privacy.



1. Introduction

Firmware Version:

T58A: 58.15.0.85 upgrades to 58.15.0.96

T56A: 58.15.0.85 upgrades to 58.15.0.96

T55A: 58.15.0.85 upgrades to 58.15.0.96

CP960: 73.15.0.85 upgrades to 73.15.0.96

Teams Version: 1449/1.0.94.2020020601

Partner APP Version:

T55A/T56A/T58A: 1.15.0.20021214

CP960: 1.15.0.20021214

Applicable Models: T55A, T56A, T58A, CP960

Release Date: Feb 24th, 2020.

2. Feature List

- 1. Supported Proxy Server.
- 2. Supported Hot Desking.

3. Optimization

1. Optimized the feature of Microsoft E911.

4. Bug Fixes

- 1. Fixed an issue that Lock code may not be reset after the emergency call gets disconnected.
- 2. Fixed an issue that the partner agent must send FirmwareVersionName in Bundle string instead of FirmwareVersion according to the new Partner Agent design spec.
- 3. Fixed an issue that the call will go through the speaker instead of the



handset even after the phone is in offhook state.

5. Features Descriptions

1. Supported Proxy Server.

Description: When the phone wants to access the external network from the internal network, it will pass through the proxy server first to ensure communication security.

2. Supported Hot Desking.

Description: Hot Desking allows a temporary account to be used on the phone to meet the needs of mobile office.

6. Optimization Descriptions

1. Optimized the feature of Microsoft E911.

Description: If an emergency issue occurs, the user can use the phone directly to enter the E911 number for alarm at any time.

7. Notes

1. Due to the risk of downgrade, we remove the old versions from the official website. If necessary, contact Yealink technical support team.



1. Introduction

Firmware Version:

T58A: 58.15.0.53 upgrades to 58.15.0.85

T56A: 58.15.0.53 upgrades to 58.15.0.85

T55A: 58.15.0.53 upgrades to 58.15.0.85

CP960: 73.15.0.45 upgrades to 73.15.0.85

Teams Version: 1449/1.0.94.2019110101

Partner APP Version:

T55A/T56A/T58A: 1.15.0.19110719

CP960: 1.15.0.19111109

Applicable Models: T55A, T56A, T58A, CP960

Release Date: Nov 27th, 2019.

2. Feature List

- 1. Supported Wi-Fi.
- 2. Supported Custom Screensaver.
- 3. [T55A/T56A/T58A] Supported call status synchronization on USB headset.
- 4. [CP960] Supported Bluetooth.
- 5. [CP960] Supported USB Mode.

3. Optimization

1. Upgraded the phone system to Android 7.1.

4. Bug Fixes

- Fixed an issue that the phone may fail to generate "+" if you long press "0" on the dial pad and the phone screen may not display either.
- 2. Fixed an issue that the Mute state may not be prompted on Teams app



during the call.

- 3. Fixed an issue that the incoming call may be rejected automatically while you are playing a voice mail.
- 4. Fixed an issue that the second digit may be missing if you dial a PSTN number and you press the digit too quickly on the dial pad.
- 5. Fixed an issue that you may probably hear an echo when using the speaker during the call.
- 6. Fixed an issue that you may hear a louder background noise if there is no one speaking during the call.

5. Features Descriptions

1. Supported Wi-Fi.

Description: All Yealink Teams phones supported Wi-Fi and Bluetooth. CP960 and T58A is equipped with built-in Wi-Fi and Bluetooth, while T55A and T56A need to work with Wi-Fi USB dongle WF50 and Bluetooth USB dongle BT41.

2. Supported Custom Screensaver.

Description: You can upload custom pictures via WEB UI: Settings -> Preference -> Screensaver. The pictures will be displayed on the screen when Yealink Teams phone enters Screen Saver. If you upload more than 2 pictures, Yealink Teams phone will take turns every 60 seconds to display screensaver pictures.

3. [T55A/T56A/T58A] Supported call status synchronization on USB headset.

Description: After a USB headset is connected to Yealink Teams phone, the USB headset will play the ring tone or the LED indicator will flash if there is an incoming call.

4. [CP960] Supported USB Mode.

Description: After connected to PC via a USB cable, CP960 can be worked as an audio device for PC, supporting voice pickup and audio playback. If there is an incoming call on your Teams Client, CP960 will enter USB mode automatically and you can control the calls (mute, unmute, hang up) on CP960 directly.

6. Optimization Descriptions

1. Upgraded the phone system to Android 7.1.

Description: After you upgrade your Yealink Teams phone to this firmware



version, the phone will run on Android 7.1.

Caution: Do not downgrade your Yealink Teams phone from current firmware with Android 7.1 OS to the previous firmware with Android 5.1 OS. Please contact our technical support team for help if it is necessary for you to downgrade, otherwise, you might run into some troubles.



1. Introduction

Firmware Version:

T58A: 58.15.0.41 upgrades to 58.15.0.53

T56A: 58.15.0.41 upgrades to 58.15.0.53

T55A: 58.15.0.41 upgrades to 58.15.0.53

CP960: 73.15.0.38 upgrades to 73.15.0.45

Teams Version: 1449/1.0.94.2019082001

Partner APP Version:

T55A/T56A/T58A: 1.15.0.19090415

Applicable Models: T55A, T56A, T58A, CP960

• Release Date: Sept 24th, 2019.

2. Feature List

- 1. Supported CAP.
- 2. Supported Dark Theme.
- 3. Supported Ringing Multiple Incoming Calls.
- 4. Supported IP Phone policies.

3. Optimization

None

4. Bug Fixes

- 1. Fixed an issue that after the outgoing call is cancelled, the ring back tone may still be heard in Teams app.
- 2. Fixed an issue that after a second call is placed, the Mute LED indicator may not be reset yet.
- 3. Fixed an issue that if there are two call notifications, it may not be updated automatically after you handled it.



- 4. Fixed an issue that if the user uses Teams Desktop Client to call the phone installed with Teams app, the phone may not ring but get a missed call notification.
- 5. Fixed an issue that the cached credentials of the last sign-in may be still used for the next time when you sign into the Teams app.

5. Features Descriptions

1. Supported CAP.

Description: After the user signs into the CAP account, the phone is used directly as a common area phone. The following features are not available for a Common Area Phone:

- The Voicemail feature
- The Teams Meeting Feature
- The Phone Lock feature

2. Supported Dark Theme.

Description: You can enable or disable the Dark theme on the phone via Settings -> Dark theme.



1. Introduction

Firmware Version:

T58A: 58.15.0.38 upgrades to 58.15.0.41

T56A: 58.15.0.38 upgrades to 58.15.0.41

T55A: 58.15.0.38 upgrades to 58.15.0.41

Teams Version: 1449/1.0.94.2019062601

Partner APP Version:

T55A/T56A/T58A: 1.15.0.19070913

Applicable Models: T55A, T56A, T58A

Release Date: Jul 26th, 2019.

2. Feature List

- 1. Supported the language of Dutch (Netherlands) for the phone user interface.
- 2. Supported reset to factory settings without admin password.

3. Optimization

1. Optimized the Teams Feature License.

4. Bug Fixes

- 1. Fixed an issue that the phone may not able to enter device setting while in calling.
- 2. Fixed an issue that you may not reset user settings from admin settings.
- 3. Fixed an issue that the incorrect serial number may be reported in Intune.
- 4. Fixed an issue that when Large Text is enabled on T55A, the dial pad may not be displayed normally.



5. Features Descriptions

1. Supported the language of Dutch(Netherlands).

Description: You can change the language to Dutch(Netherlands) for the phone user interface.

2. Supported reset to factory settings without admin password.

Description: You can reset to factory settings via long press *and# without admin password.

6. Optimization Descriptions

1. Optimized the Teams Feature License.

Description: By default, the phone has a built-in Teams feature license, which allows user to use Yealink phones with Teams features directly. Any Open SIP build upgrades to Teams build will be required to apply and import the license.

Any Teams upgrades to Skype for Business will not need to be required additional license. And vice versa.

Any Teams will not be allowed to downgrade to the Open SIP from this release. If Teams phones are under temporary license (for demo testing purpose) and want to get back to Open SIP, please contact Yealink support team for technical support for an unlock license.

Once upgraded to the latest Teams, it will not be allowed to downgrade to the previous Teams version.



1. Introduction

Firmware Version:

T58A: 58.15.0.36 upgrades to 58.15.0.38

T56A: 58.15.0.36 upgrades to 58.15.0.38

T55A: 58.15.0.36 upgrades to 58.15.0.38

CP960: 73.15.0.36 upgrades to 73.15.0.38

Teams Version: 1449/1.0.94.2019031201

Partner APP Version:

T55A/T56A/T58A: 1.15.0.19043022

CP960: 1.15.0.19040418

Applicable Models: T58A, T56A, T55A, CP960

Release Date: May 15th, 2019.

2. Feature List

1. Supported Hybrid Mode (two APPs running on the phone in the meanwhile: Team APP and Survivability App). Note that this feature will be supported by T55A in September 2019.

3. Optimization

None

4. Bug Fixes

None



5. Features Descriptions

1. Hybrid Mode

Description: Teams phone supports hybrid mode. This feature is suitable for the scenario of disconnection with local MS server. In addition, it can be applied to customers who migrate from SIP solutions to Teams solutions. During the transition period, there will be both SIP account users and Teams account users within the enterprise, and we will make it possible for these two groups to communicate with each other.

To enable hybrid mode on the Teams phone, you need configure these parameters in the CFG file.

```
features.hybrid_mode.enable=1
account.X.sip_server.1.address = <SBC IP Address>
account.X.user_name = <Username>
account.X.password = <Password> [X ranges from 1 to 12]
```

There are two APPs (Teams APP and Survivability APP) running on the Teams phone. And Yealink Teams phone supports the registration of multiple accounts (including Teams and SIP accounts) on the phone. the user can dial or answer SIP calls on survivability APP.

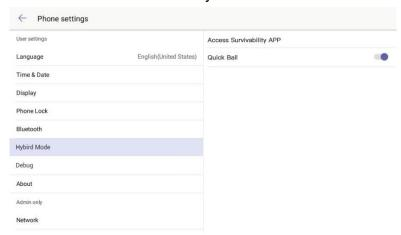


Figure 1 - Entrance of Survivability APP on Teams APP



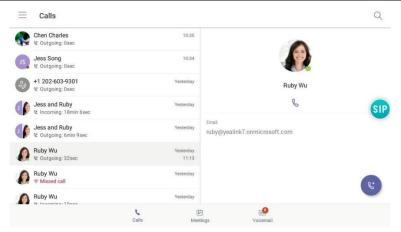


Figure 2 - Enabling Quick Ball on Teams APP

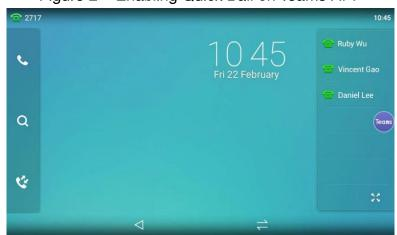


Figure 3 - Main Screen of Survivability APP

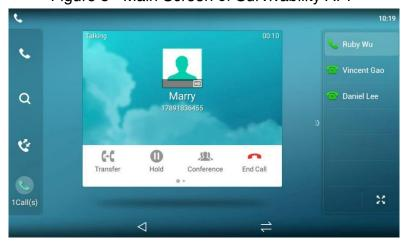


Figure 4 - Placing a call on Survivability APP



1. Introduction

Firmware Version:

T58A: 58.15.0.20 upgrades to 58.15.0.36

T56A: 58.15.0.20 upgrades to 58.15.0.36

T55A: 58.15.0.36

CP960: 73.15.0.20 upgrades to 73.15.0.36

Teams Version: 1449/1.0.94.2019031201

Partner APP Version:

T55A/T56A/T58A: 1.15.0.19043022

CP960: 1.15.0.19040418

Applicable Models: T58A, T56A, T55A, CP960

Release Date: May 14th, 2019.

2. Feature List

- 1. Unified the firmware of T58A, T56A and T55A. Supported T55A Teams IP phones.
- 2. Supported Accessibility Features
 - (1) Large Text
 - (2) High Contrast Mode
 - (3) Color Correction
- 3. Supported emergency call on the lock screen
- 4. Supported Bluetooth via USB dongle (for T56A/T55A Teams phone only, T58A is armed with built-in Bluetooth)
- 5. Supported CPE90 wired microphone and CPW90 wireless microphone on CP960 Teams phone.

3. Optimization

None



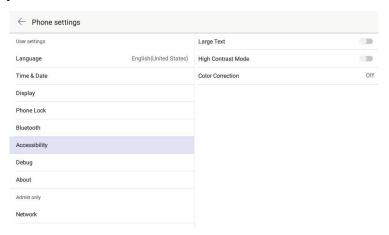
4. Bug Fixes

None

5. Features Descriptions

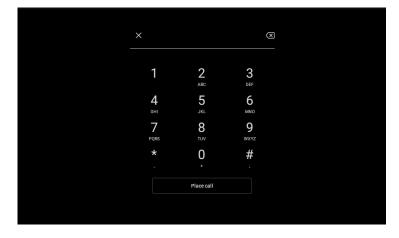
1. Using accessibility features

Description: The phone includes a number of features to accommodate vision-impaired users. You can change displayed text size and contrast if any difficulties in reading text on screen. And you can change color mode if any difficulties in color recognition. These features are disabled by default, and after you sign out the current account, the personal configuration for those accessibility features will be reset.



2. Placing emergency call on the lock screen

Description: Once locking the phone, you can dialing an emergency number without having to unlock.



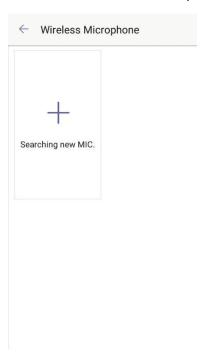


3. Using Bluetooth via USB dongle (for T55A/T56A Teams phone only)

Description: The T58A/T56A/T55A Teams phone supports Bluetooth. You can pair and connect the Bluetooth headset to your phone. Before using Bluetooth feature on T55A and T56A, make sure the Bluetooth USB Dongle BT41 is connected.

4. Using the CP Wireless Expansion Mic CPW90

Description: The Yealink CPW90 is a CP Wireless Expansion Mic which works as an audio input device for CP960 IP phone. It features superior audio technology and supports 360-degree voice pickup range at a radius of up to 10 feet (3 meters) without any wiring troubles. On your phone, navigate to **Settings** -> **Device Settings** to register CPW90 with the IP phone to use the CPW90 as the external audio input device.





1. Introduction

Firmware Version:

T58A: 58.15.0.20

T56A: 58.15.0.20

CP960: 73.15.0.20

Teams Version: 1449/1.0.94.2018121201

Partner APP Version:

T56A/T58A: 1.15.0.19010320

CP960: 1.15.0.19010418

Applicable Models: T58A, T56A, CP960

• Release Date: Jan 7th, 2019.

2. Feature List

- 1. Calling
 - (1) Incoming/Outgoing P2P calls
 - (2) In-call controls via UI
 - (3) Call hold/Call mute/Call transfer/Call forward
 - (4) Second forwarded if unanswered
 - (5) PSTN calls
 - (6) Synchronized call logs
 - (7) Visual Voicemail
- 2. Calendar and Presence
 - (1) Presence Integration, Presence status control
 - (2) Exchange Calendar Integration
 - (3) Contact Picture Integration
 - (4) Corporate Directory Access
- 3. Meetings
 - (1) One-click Join for Meetings
 - (2) Join Skype for Business meetings
 - (3) Meeting Call controls (Mute/unmute, hold/resume, hang up, add/remove participant)



- (4) Meeting Details
- (5) Schedule Teams meeting
- (6) Join Skype for Business meeting
- 4. Phone Features
 - (1) Personal/shared mode
 - (2) Sign in with user credentials
 - (3) Phone lock/unlock
 - (4) Screensaver
 - (5) Power Saving
 - (6) Supports USB Headset (Only applicable to T56A/T58A)
 - (7) Supports Bluetooth Headset (Only applicable to T58A)

3. Optimization

None

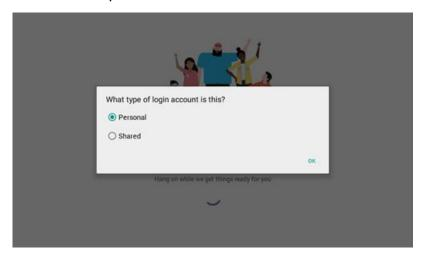
4. Bug Fixes

None

5. Features Descriptions

1. Personal/shared mode

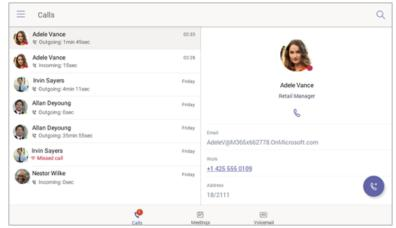
Description: After successful sign-in, the user can choose whether the device will be used for personal use or in a shared conference room.



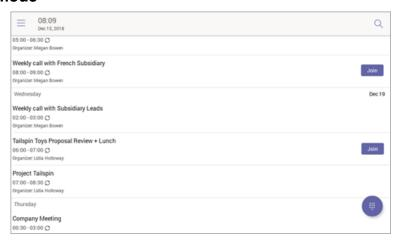
The Teams phone experience is optimized based on the user's selection.

Personal mode





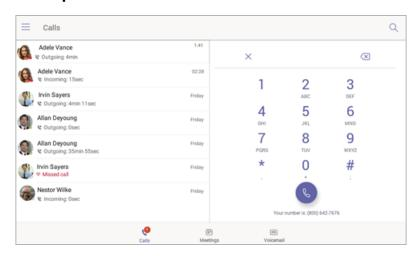
Shared mode



2. Calling experience

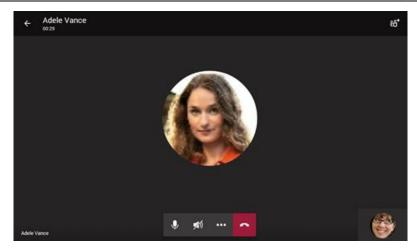
Description: The Microsoft Teams user can lift the handset or press the **Speaker** button to launch the dial pad on the calling screen. Alternatively, the user can use the hardware buttons (if available) to dial out a number.

On-screen dial pad



Calling screen

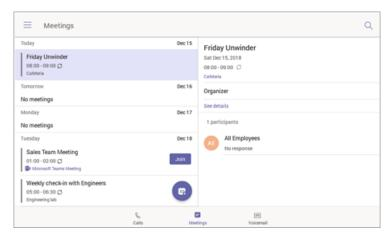




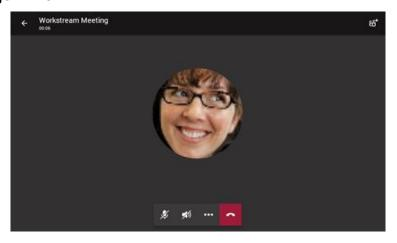
3. Meeting experience

Description: The Microsoft Teams user can navigate to the meetings tab to view their meetings and use the **Join** button to join their Teams meetings.

Calendar view



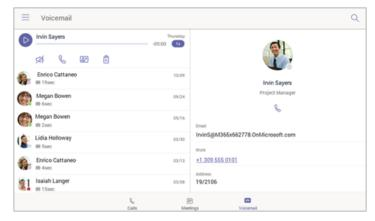
Meeting join view



4. Voicemail

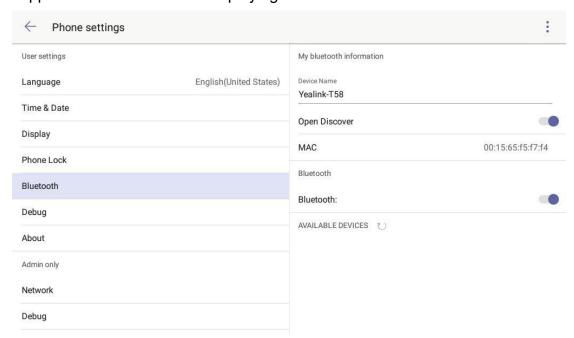


Description: The Microsoft Teams user can access their voicemail when they navigate to the **Voicemail** tab.



5. Bluetooth

Description: On your phone, navigate to **Settings** -> **Device Settings** to activate the Bluetooth mode. After that, you can pair and connect the Bluetooth headset to your phone (For the compatible Bluetooth headset, please refer to *Tested headset list compatible with Yealink IP Phone*). Bluetooth feature is only available for T58A Teams phone and now it is not supported PC connection and playing music via Bluetooth.



6. Phone Lock

Description: After the phone is registered with the account, you can navigate to **Settings** -> **Device Settings** to configure the phone lock feature. If you do not sign into the phone with the account, this feature is not available.



YEALINK NETWORK TECHNOLOGY CO., LTD. www.yealink.com

